

Feature

125# WSP / 400# WOG Brass body Regular "L" port FNPT x FNPT x FNPT Threaded ends (ASME B1.20.1-NPT) Blow-out proof stem Double O-ring Mounting pad

Meet BAA requirement

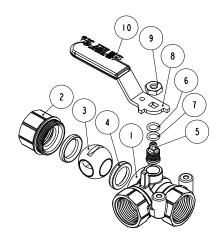


Pressure/ Temperature rating					
400 psi from 15 °F to 160 °F	150 psi max. at 366 °F				

	Pressure/ Temperature rating					
۶	150 psi max. at 366 °F	400 psi from 15 °F to 160 °F				
2	150 psi max. at 366 °	400 psi from 15 °F to 160 °F				

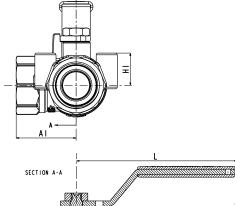
Material

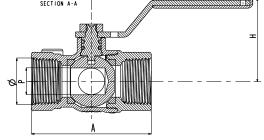
	Part	Material	Specification		
1	Body	Brass	ASTM B283 C37700		
2	End piece	Brass	ASTM B283 C37700		
3	Ball	Brass / Cr plated	ASTM B283 C37700		
4	Seat	PTFE	PTFE		
5	Stem	Brass	ASTM B124 C37700		
6	O-ring	FKM	NSF approved		
7	O-ring	NBR	NSF approved		
8	Handle	Steel / Geomet [®] plated	A36		
9	Handle nut	Steel / Zn plated	A36		
9	Valve info	-	-		



Dimension, Cv, Weight

Size	Φ	A [in]	A1 [in]	H [in]	H1 [in]	L [in]	P [in]	Wt. [lb]
3/8"	3∕8 - 18 NPT	1.93	0.96	1.36	0.59	3.19	0.39	0.30
1⁄2"	1∕₂ - 14 NPT	2.20	1.10	1.36	0.59	3.19	0.59	0.42
³ /4"	¾ - 14 NPT	2.68	1.34	1.87	0.72	3.60	0.79	0.70
1"	1 - 11.5 NPT	3.15	1.57	1.99	0.87	3.60	0.98	1.52
1 ¼"	1¼ - 11.5 NPT	3.58	1.79	2.13	1.05	4.98	1.26	1.90
1½ "	11⁄2 - 11.5 NPT	4.02	2.01	2.34	1.22	4.98	1.57	2.74
2"	2 - 11.5 NPT	4.72	2.48	2.89	1.77	5.57	1.97	4.60





WARNING: This product can expose you to chemicals including lead, which is known to the State of California to ⚠ cause cancer and birth defects or other reproductive harm. For more information go to www.P65Warnings.ca.gov.

Drawings, photos and data are provided for information only and subject to change without notice. No part of this document may be reproduced, copied, modified or adapted, without the prior written consent of the copyright owner, unless otherwise indicated.